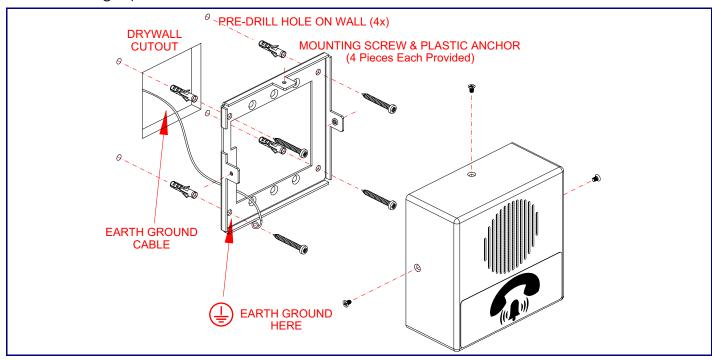
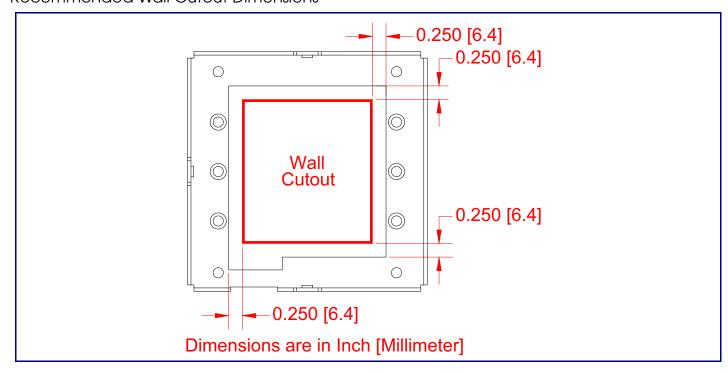
#### Wall Mounting Options



#### **Recommended Wall Cutout Dimensions**



#### Contacting CyberData

Sales: (831) 373-2601 ext. 334 Corporate Headquarters Support: 831-373-2601 ext. 333 CyberData Corporation Web: http://www.cyberdata.net/support/contactsupportvoip.html 3 Justin Court RMA Dept: (831) 373-2601 ext. 136 Monterey, CA 93940, USA Email: RMA@CyberData.net RMA Status: http://www.cyberdata.net/support/rmastatus.html Phone: 831-373-2601 Fax: 831-373-4193 Warranty information is available at: www.CyberData.net Web: http://www.cyberdata.net/support/warranty/index.html



## CyberData Installation Quick Reference

# The IP Endpoint Company VoIP Indoor Office Ringer

SiP Compliant

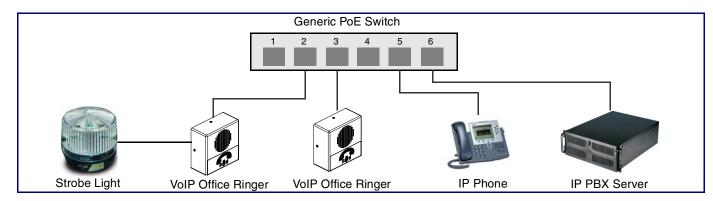
011149\*, RAL 9003, Signal White



Parameter	Factory Default Setting
IP Addressing	DHCP
IP Address <sup>a</sup>	10.10.10.10
Web Access Username	admin
Web Access Password	admin
Subnet Mask <sup>a</sup>	255.0.0.0
Default Gateway <sup>a</sup>	10.0.0.1

a. Default if there is not a DHCP server present.

#### Typical System Installation



#### Getting Started

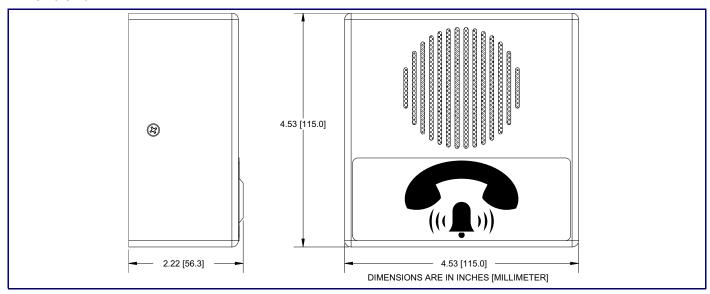
- Download the VoIP Indoor Office Ringer Operations Guide PDF file from the following website address: http://www.cyberdata.net/products/voip/digitalanalog/officeringer/docs.html
- Create a plan for the locations of your Office Ringers.
- Prior to installation, consult local building and electrical code requirements.
- WARNING: This enclosure is not rated for any AC voltages!

#### Office Ringer Parts

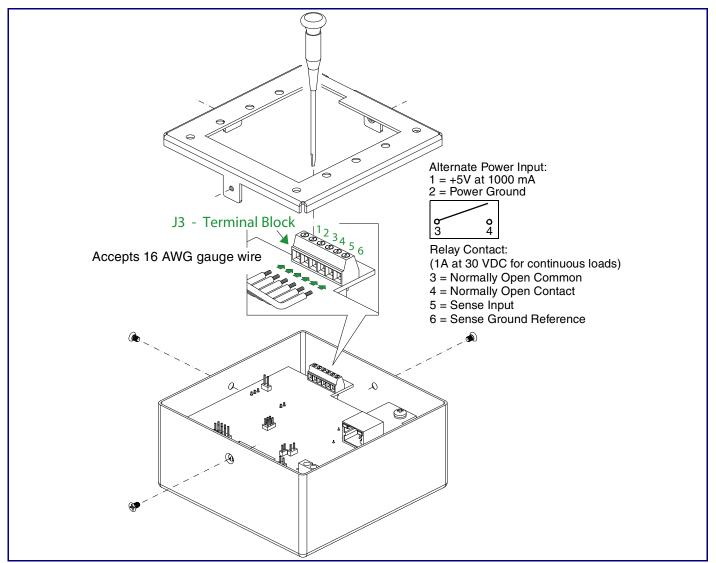
**Quick Reference** 



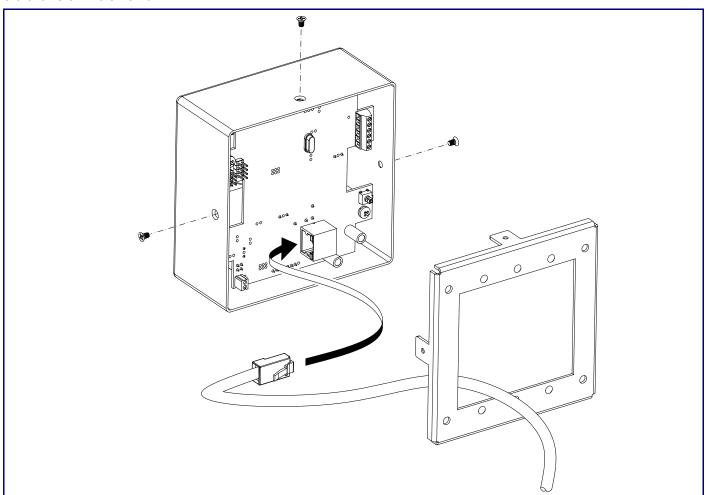
#### **Dimensions**



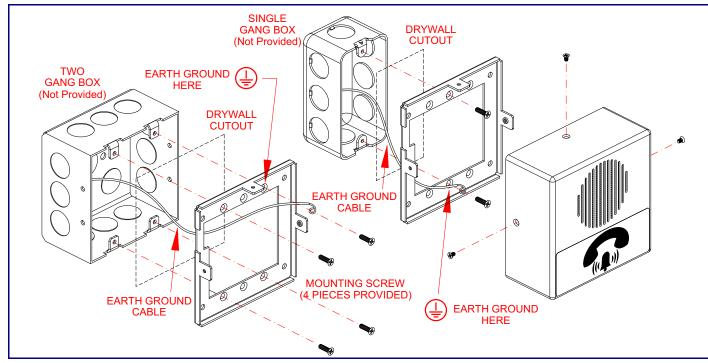
#### Terminal Block Connections



#### Cable Connections



### Gang Box Mounting Options



930385B