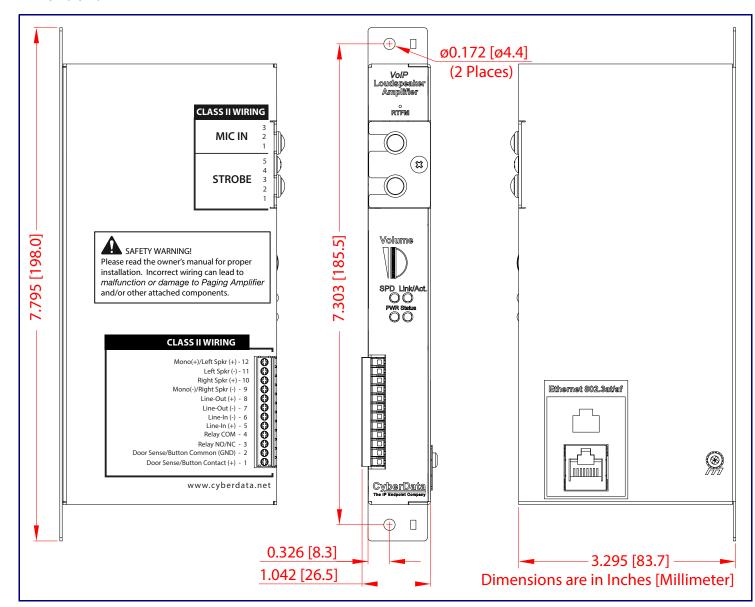
#### Dimensions



### Contacting CyberData

http://www.cyberdata.net/

Corporate Headquarters

CyberData Corporation Sales: (831) 373-2601 ext. 334 3 Justin Court Support: 831-373-2601 ext. 333

Monterey, CA 93940, USA

Support Website: <a href="http://support.cyberdata.net/">http://support.cyberdata.net/</a>
RMA Department: (831) 373-2601 ext. 136

Phone: 831-373-2601 RMA Email: RMA@CyberData.net
Fax: 831-373-4193 RMA Status: http://support.cyberda

RMA Status: <a href="http://support.cyberdata.net/">http://support.cyberdata.net/</a>
Warranty Information: <a href="http://support.cyberdata.net/">http://support.cyberdata.net/</a>

CyberData
The IP Endpoint Company

# Installation Quick Reference Singlewire InformaCast Paging Amplifier


## 011403



Parameter	Factory Default Setting
IP Addressing	DHCP
IP Address <sup>a</sup>	10.10.10.10
Web Access Username	admin
Web Access Password	admin
Subnet Mask <sup>a</sup>	255.0.0.0
Default Gateway <sup>a</sup>	10.0.0.1

a. Default if there is not a DHCP server present.

#### Typical System Installation

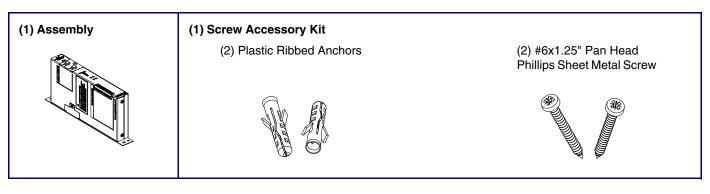


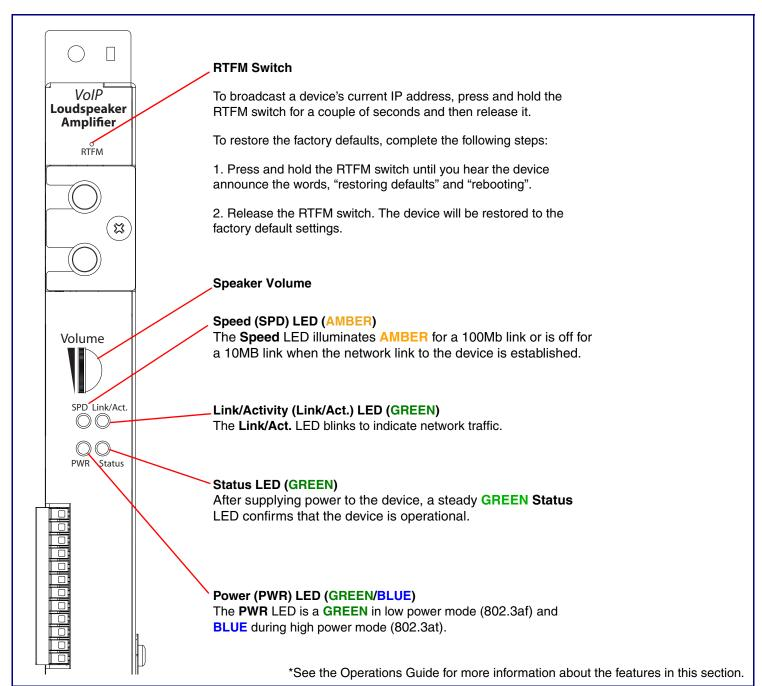
#### Getting Started

- Download the Operations Guide PDF file from the Documents tab at the following webpage: http://www.cyberdata.net/products/011403/
- · Create a plan for the locations of your paging amplifiers.
- WARNING: This product should be installed by a licensed electrician according to all local electrical and building codes.
- WARNING: To prevent injury, this apparatus must be securely attached to the floor/wall in accordance with the installation instructions.
- · WARNING: The PoE connector is intended for intra-building connections only and does not route to the outside plant.
- WARNING: The Singlewire InformaCast Paging Amplifier enclosure is not rated for any AC voltages!

#### **Parts**

**Quick Reference** 





#### Connection Options

