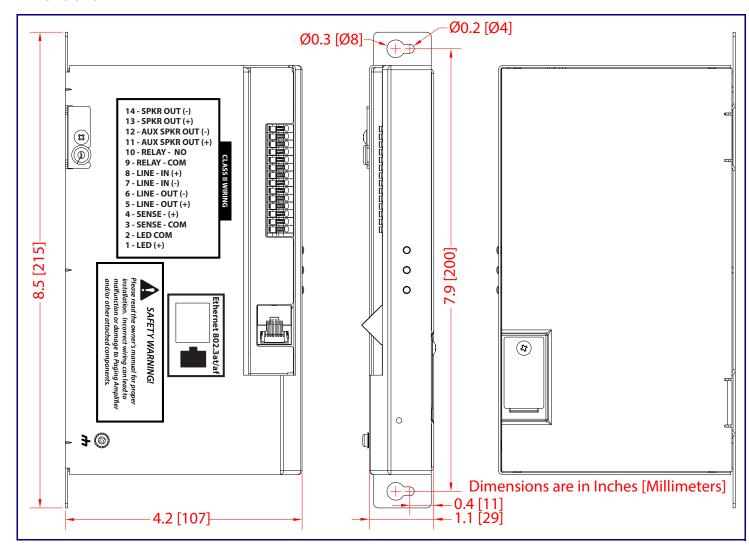
#### **Dimensions**



## Contacting CyberData

#### Corporate Headquarters

CyberData Corporation
3 Justin Court

Monterey, CA 93940, USA

Phone: 831-373-2601 Fax: 831-373-4193 https://www.cyberdata.net/ Sales: 831-373-2601 ext. 334 Support: 831-373-2601 ext. 333

Support Website: <a href="https://support.cyberdata.net/">https://support.cyberdata.net/</a>

RMA Department Contact and Status: https://support.cyberdata.net/

Warranty Information: <a href="https://support.cyberdata.net/">https://support.cyberdata.net/</a>

CyberData
The IP Endpoint Company


# Installation Quick Reference SIP Paging Amplifier 011324



Parameter	Factory Default Setting
IP Addressing	DHCP
IP Address <sup>a</sup>	192.168.1.23
Web Access Username	admin
Web Access Password	admin
Subnet Mask <sup>a</sup>	255.255.255.0
Default Gateway <sup>a</sup>	192.168.1.1

a. Default if there is not a DHCP server present.

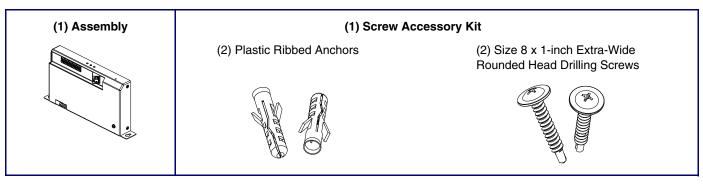
#### Typical System Installation



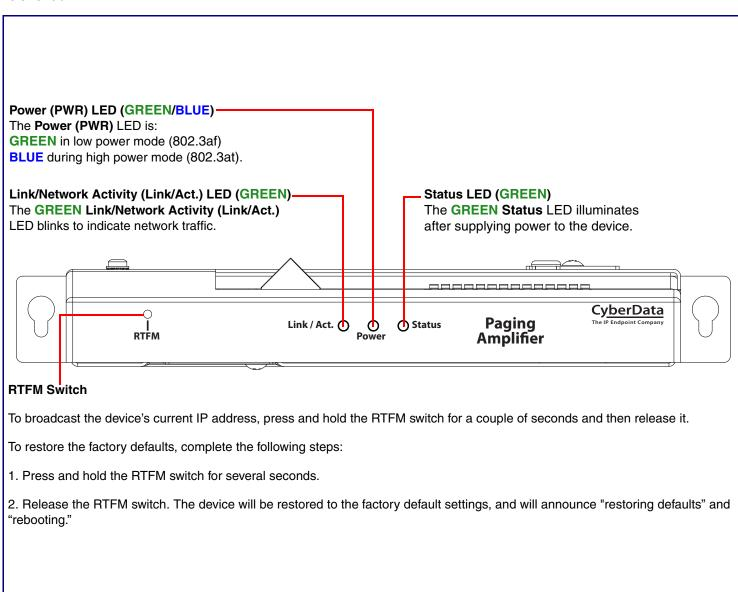
#### Getting Started

- Download the Operations Guide PDF file from the Documents tab at the following webpage: https://www.cyberdata.net/products/011324
- · Create a plan for the locations of your paging amplifiers.
- WARNING: This product should be installed by a licensed electrician according to all local electrical and building codes.
- WARNING: To prevent injury, this apparatus must be securely attached to the floor/wall in accordance with the installation instructions.
- · WARNING: The PoE connector is intended for intra-building connections only and does not route to the outside plant.
- WARNING: The SIP Paging Amplifier enclosure is not rated for any AC voltages!

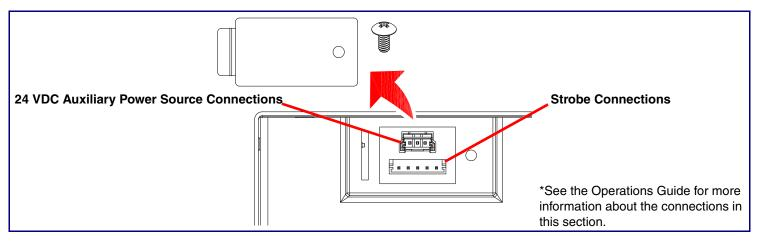
#### **Parts**



931969A

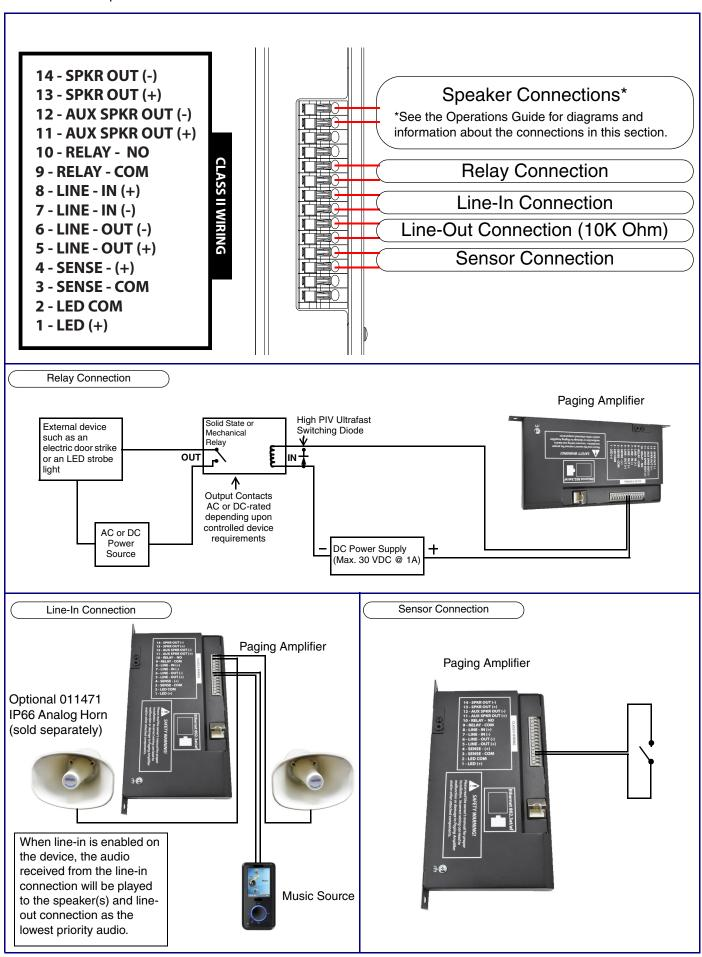


# Strobe and 24 VDC Auxiliary Power Connections



\*See the Operations Guide for more information about the features in this section.

## **Connection Options**



Quick Reference