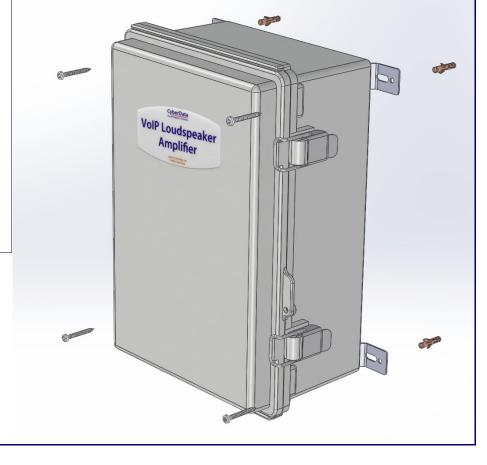
## Mounting the Enclosure

#### To mount the enclosure:

- 1. Prepare holes for the screws.
- 2. Plug in the power adapter and use the **Power (PWR)** LED to verify that the power is on.
- 3. Plug the ethernet cable into the device. The Link/Activity (Link/ **Act.)** LED verifies the network connection.
- 4. For wall mounting, use the three #8 x 1-1/4-inch Pan Head Phillips Self-Tapping Screws.



# Contacting CyberData

## Corporate Headquarters

Sales: (831) 373-2601 ext. 334 CyberData Corporation Support: 831-373-2601 ext. 333 3 Justin Court

Support Website: http://support.cyberdata.net/ Monterey, CA 93940, USA RMA Department: (831) 373-2601 ext. 136

Phone: 831-373-2601 RMA Email: RMA@CyberData.net Fax: 831-373-4193

RMA Status: http://support.cyberdata.net/ Warranty Information: http://support.cyberdata.net/ http://www.cyberdata.net/

# CyberData The IP Endpoint Company Installation Quick Reference SIP Loudspeaker Amplifier (PoE)

SIP Compliant

011405



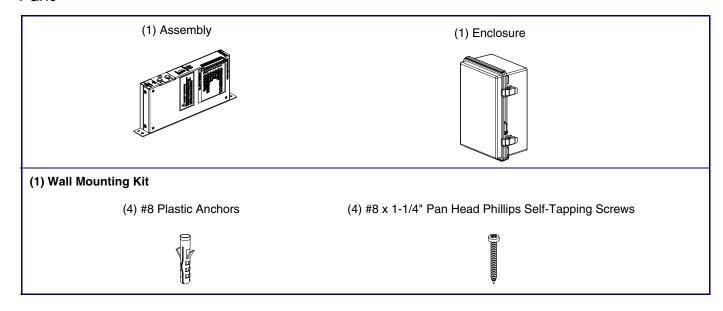
Parameter	Factory Default Setting
IP Addressing	DHCP
IP Address <sup>a</sup>	10.10.10.10
Web Access Username	admin
Web Access Password	admin
Subnet Mask <sup>a</sup>	255.0.0.0
Default Gatewaya	10.0.0.1

a. Default if there is not a DHCP server present.

# Getting Started

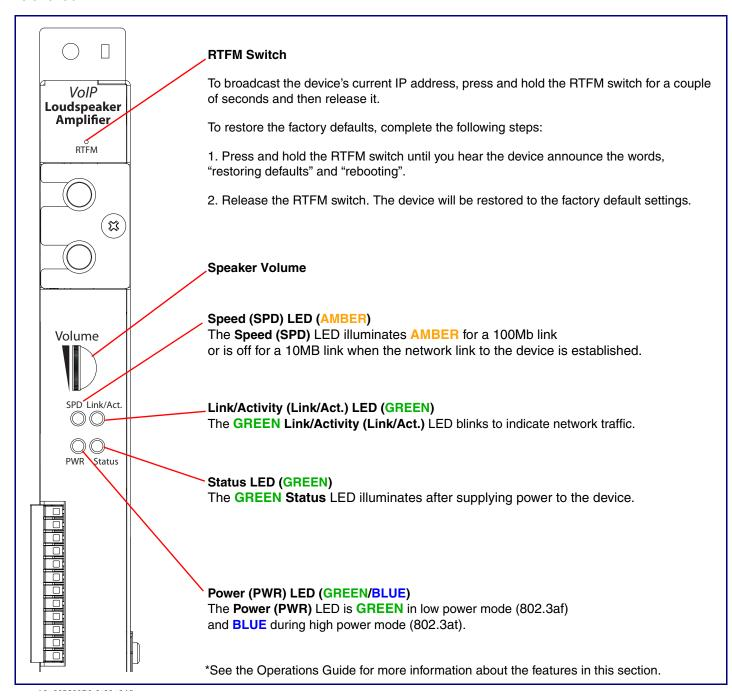
- Download the Operations Guide PDF file from the **Documents** tab at the following webpage: https://www.cyberdata.net/products/011405
- Create a plan for the locations of your paging amplifiers.
- WARNING: This product should be installed by a licensed electrician according to all local electrical and building codes.
- · WARNING: To prevent injury, this apparatus must be securely attached to the floor/wall in accordance with the installation instructions.
- · WARNING: The PoE connector is intended for intra-building connections only and does not route to the outside plant.
- WARNING: The SIP Loudspeaker Amplifier enclosure is not rated for any AC voltages!

#### **Parts**

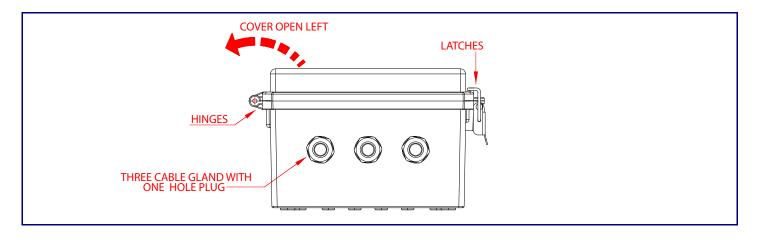


**Quick Reference** 931234E © 2018, CyberData Corporation, ALL RIGHTS RESERVED © 2018, CyberData Corporation, ALL RIGHTS RESERVED 931234E **Quick Reference** 

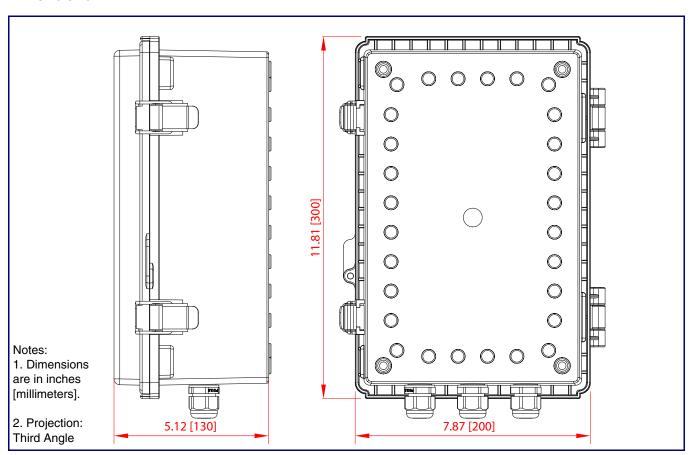
#### Features



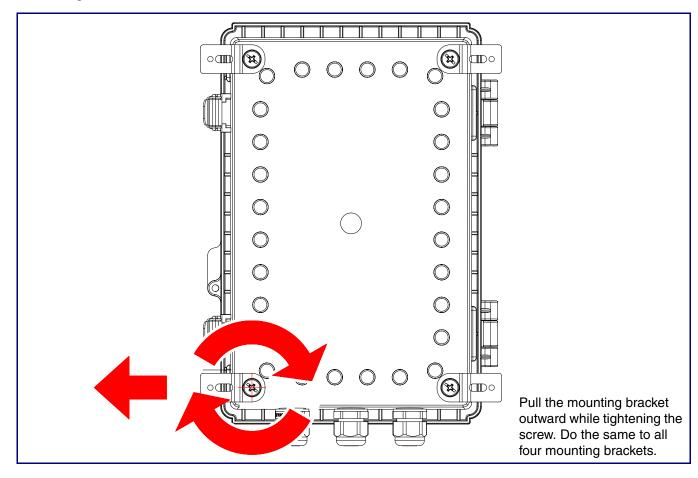
#### **Enclosure Features**



#### **Dimensions**



# Mounting Bracket



931234E

