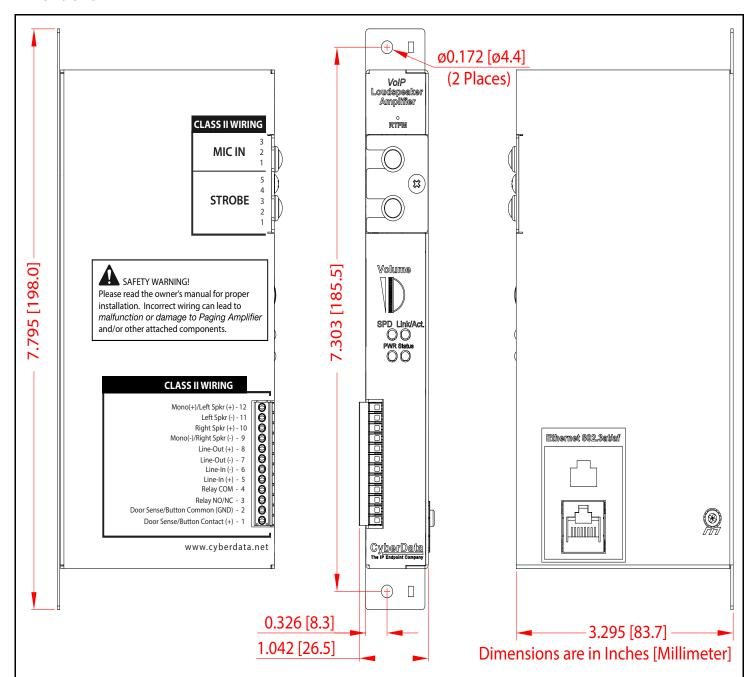
Dimensions



Contacting Syn-Apps

Corporate Headquarters Syn-Apps LLC Website: www.syn-apps.com 2812 N Norwalk Suite 112 Sales: sales@syn-apps.net Mesa, AZ 85215 Support: http://www.syn-apps.com/resources/support Phone: 480-664-6071 / 866-664-6071 Email: http://www.syn-apps.com/contact-us Fax: 480-659-8999 / 866-659-8999




Syn-Apps Installation Quick Reference Syn-Apps enabled Paging Amplifier 011411



Parameter	Factory Default Setting
IP Addressing	DHCP
IP Address ^a	10.10.10.10
Web Access Username	admin
Web Access Password	admin
Subnet Mask ^a	255.0.0.0
Default Gateway ^a	10.0.0.1

a. Default if there is not a DHCP server present.

Typical System Installation

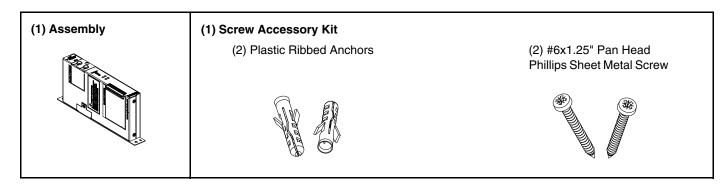


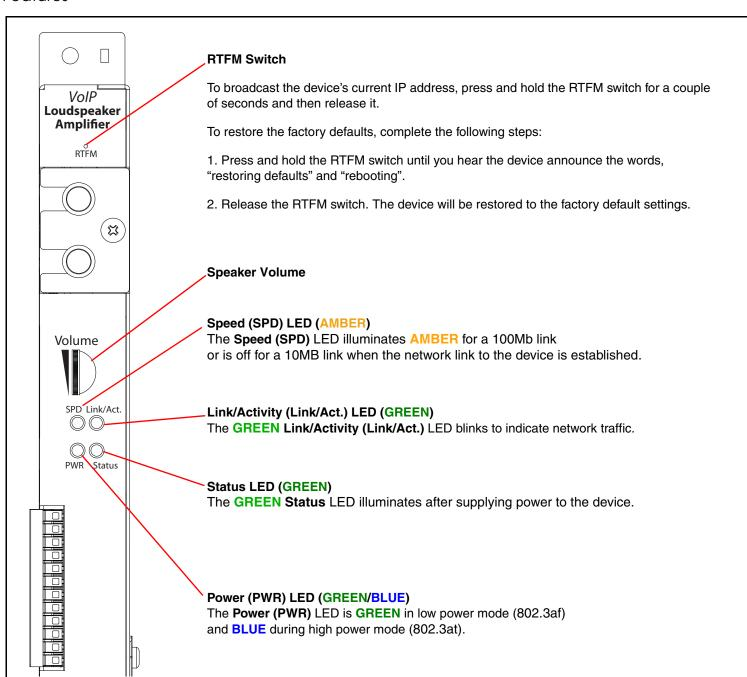
Getting Started

- Download the *Operations Guide* PDF file from the **Documents** tab at the following webpage: http://www.cyberdata.net/products/011411/
- Create a plan for the locations of your paging amplifiers.
- WARNING: This product should be installed by a licensed electrician according to all local electrical and building codes.
- WARNING: To prevent injury, this apparatus must be securely attached to the floor/wall in accordance with the installation instructions.
- · WARNING: The PoE connector is intended for intra-building connections only and does not route to the outside plant.
- WARNING: The Syn-Apps enabled Paging Amplifier enclosure is not rated for any AC voltages!

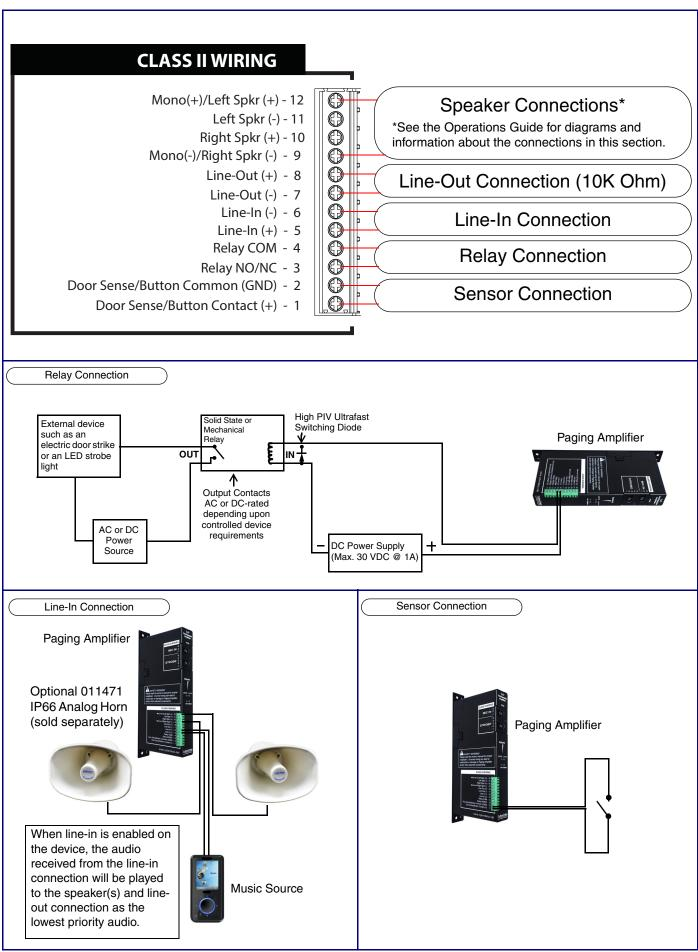
Parts

Quick Reference





Connection Options



Quick Reference

931312C